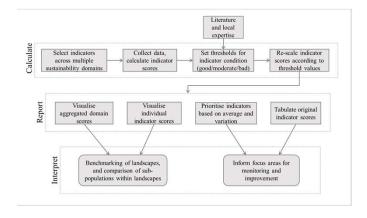
Benchmarking Sustainable Intensification on Smallholder Farms



Jim Hammond, Mark van Wijk, Nils Teufel, Kindu Mekonnen, Peter Thorne. International Livestock Research Institute, Kenya.

We present a rapid, survey based assessment of Sustainable Intensification, based on 800 farm household interviews in Ethiopia. We considered 28 indicators relating to agricultural production. economy, environment, human welfare, and society¹.

The method relied on expert elicitation to set locally appropriate thresholds for each indicator, and is summarised in the diagram below.



1 https://sitoolkit.com/assessment-framework

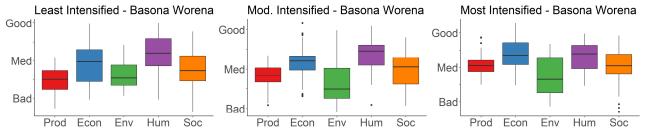






High-level Aggregated Assessment

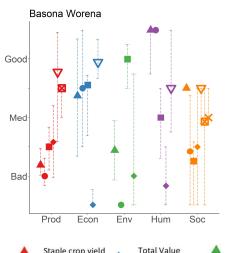
Farm households were grouped into intensification terciles using the metric of cash value of produce per hectare of land farmed. We found that as intensification increased, other domains improved too, or did not decline. This is evidence of Sustainable Intensification due to the appropriate practices and technologies promoted in the study sites. Note that only one of four study sites is shown here.



Diagnostics

Indicators can be considered individually to inform on priority areas for development support.

The graph to the right shows median scores (symbol), and inter-quartile range (dashed lines).



Activities

Market

Orientation

Income Sources

Off Farm Income

PPI (asset score)

Staple crop yield

Crop value

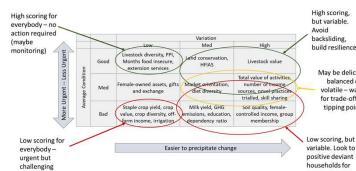
Milk yield

Lstk value

Lstk diversity

Crop diversity





High variation indicates potential for change, whilst low variation indicates resistance to change - for better or worse.



Female Assets Owned Female Income Control Dependency





May be delicately

balanced or

volatile - watch

for trade-offs or

tipping points

Gifts and exchange

Contact: J.Hammond@cgiar.org